



ULTRASOUND TABLES & ACCESSORIES

- Multi-Specialty
- Echocardiography
- Vascular
- Women's Imaging
- General Ultrasound



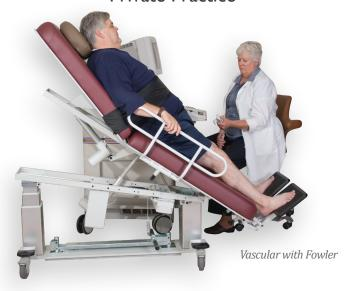


ULTRASOUND TABLES

Excellent ergonomics reduce sonographer injury.

Perfect for...

- Heart & Vascular Labs
- Hospitals/Medical Centers
- Women's Health Centers
- Private Practice



Inspired by the leading ergonomic experts in sonography



- Decrease sonographer injury
- · Features minimize exam times
- 550 lb. patient weight rating

Things to consider when choosing a table:

- What types of ultrasound procedures will be performed currently and in the future?
- What electric movements are a must for a new table?
- Will the table be moved around the room or mainly positioned in one spot?
- What accessories will be required?
- Are there any ergonomic issues to be addressed with the purchase of a new table?
- What is the budget?







Start with a General Ultrasound Table, then simply add the features you want based on the type of ultrasound specialty you perform.

- See available models on pages 11-13
- Create the perfect table for what you do
- Don't pay for features you don't want
- Up to 12 different options to choose from

Build-A-Bed™ is Trademarked by Sound Ergonomics.

Benefits...

For The Sonographer

- Build-A-Bed concept enables you to customize the table with all the features you need
- Design supports good body mechanics, minimizing strain and injury.
- Unobstructive wheel base design allows mobility around the table.

For The Patient

- Ultimate in comfort with our 3" padding
- Easy on & off, wheelchair accessible
- 550 lb. bariatric rated lift & load capacity

For The Facility

- Customizing your table is easy & cost effective, only pay for the features you want
- Low maintenance, all electric design
- 3 years parts, 2 years labor warranty

Choose a Specialty Table

These models were designed to meet the needs of almost every kind of facility. You can add other options to create the perfect table for your specific requirements.

- 5 preconfigured models to choose from.
- Features grouped to maximize your efficiency.
- Add options to create your perfect table.



PRODUCTS AT A GLANCE

Multi-Specialty Table #67375-T* 27" W #61803-T* 30" W

FDA listed, cETLus listed, CB Certificate

FDA listed, cETLus listed, CB Certificate

Side Rails (set of 2)

Warranty: 3 years parts, 2 years labor

FDA listed, cETLus listed, CB Certificate



FEATURES
Top: 27" (69cm) or 30" (76cm) wide x 72" (183cm) long
Electric Height Range: 22" - 38" (56-97cm)
Electric Trendelenburg/Reverse Tilt: ±15°
Electric Fowler Backrest 0-75°
Manual 4 Position Leg Rest 0-90°
Hand Control & Foot Control
Weight Capacity: 550 lb (250kg)
Padding: 3" (8cm) Comfort Foam™
4" (10cm) Locking Casters
Adjustable Access/Back Support - Left 0-85°
Adjustable Access/Back Support - Right 0-85°
Central Base Locking System
Paper Roll Holder
Stirrups
Warranty: 3 years parts, 2 years labor
FDA listed, cETLus listed, CB Certificate

OPTIONS must be ordered with table	#
Accessory Mounting Plate	62123
Foot Control (Height, Tilt, Fowler, Cardio Panel)	65679
Non-USA electric system (contact us for details)	73134
Procedure Tray (30" W Only)	73127
Side Rails (set of 2)	61781
Sliding Cardio Panel - Electric (30" W, Left Side)	73131
Sliding Cardio Panel - Manual (30" W, Left Side)	73130



Echocardiography Table #65258-T*

FEATURES	OPTIONS must be ordered with table	#
Top: 30" (76cm) wide x 72" (183cm) long	Accessory Mounting Plate	62123
Electric Height Range: 22" - 38" (56-97cm)	Central Base Locking System	61777
Electric Trendelenburg/Reverse Tilt: ±15°	(can not be used with Patient Lift Compatible Base)	01///
Electric Fowler Backrest 0-75°	Foot Control (Height, Tilt, Fowler)	61901
Hand Control	Foot Control (Height, Tilt, Fowler, Cardio Panel)	65679
Weight Capacity: 550 lb (250kg)	Non-USA electric system (contact us for details)	73134
Padding: 3" (8cm) Comfort Foam™	Patient Lift Compatible Base	65893
4" (10cm) Locking Casters	(can not be used with Central Base Locking System)	03093
Adjustable Access/Back Support - Right 0-85°	Side Rails (set of 2)	61781
Manual Sliding Cardio Panel - Left Side	Sliding Cardio Panel - Electric Upgrade	73131
Paper Roll Holder		
Warranty: 3 years parts 2 years labor		



Vascular Table with Fowler #66783-T* 27" W #64219-T* 30" W

Tube With 1	"00103-1 21 W "01217-1 30	vv
FEATURES	OPTIONS must be ordered with table	#
Top: 27" (69cm) or 30" (76cm) wide x 72" (183cm) long	Accessory Mounting Plate	62123
Electric Height Range: 23" - 40" (58-102cm)	Adjustable Access/Back Support - Left 0-85°	73133
Electric Trendelenburg 15°	Adjustable Access/Back Support - Right 0-85°	73132
Reverse Trendelenburg: 40° + Electric Fowler = 70° Electric Fowler Backrest	Central Base Locking System (can not be used with Patient Lift Compatible Base)	61777
Hand Control	Foot Control (Height, Tilt, Fowler, Vascular)	65679
Weight Capacity: 550 lb (250kg)	Non-USA electric system (contact us for details)	73134
Padding: 3" (8cm) Comfort Foam™	Patient Lift Compatible Base	65893
4" (10cm) Locking Casters	(can not be used with Central Base Locking System)	
Integrated Foot Board (split, drop away)	Sliding Cardio Panel - Manual (30" W, Left Side)	73130
Paper Roll Holder		
Patient Safety Strap		
Side Rails (set of 2)		
Warranty: 3 years parts, 2 years labor		



made in the USA OAKWORKS**

MEDICAL*

V	ascula	r Tab	ole	wit	hout	F	'owl	er	#70217-T* 27" W	#64928-T* 30"	, W
---	--------	-------	-----	-----	------	---	------	----	-----------------	---------------	-----

	" (0211-1 21 W "01920-	1 30 W
FEATURES	OPTIONS must be ordered with table	#
Top: 27" (69cm) or 30" (76cm) wide x 72" (183cm) long	Accessory Mounting Plate	62123
Electric Height Range: 23" - 40" (58-102cm)	Adjustable Access/Back Support - Left 0-85°	73133
Electric Trendelenburg 15°	Adjustable Access/Back Support - Right 0-85°	73132
Reverse Trendelenburg: 40°	Central Base Locking System	61777
Hand Control	(can not be used with Patient Lift Compatible Base)	01777
Weight Capacity: 550 lb (250kg)	Foot Control (Height, Tilt, Vascular)	61901
Padding: 3" (8cm) Comfort Foam™	Non-USA electric system (contact us for details)	73134
4" (10cm) Locking Casters	Patient Lift Compatible Base	65893
Integrated Foot Board (split, drop away)	(can not be used with Central Base Locking System)	0,093
Paper Roll Holder	Sliding Cardio Panel - Manual (30" W, Left Side)	73130
Patient Safety Strap		

See options and accessories on page 14-15.

PRODUCTS AT A GLANCE

Women's Imaging Table #66127-T* 27" W #61848-T* 30" W

9 9
FEATURES
Top: 27" (69cm) or 30" (76cm) wide x 72" (183cm) long
Electric Height Range: 22" - 38" (56-97cm)
Electric Trendelenburg/Reverse Tilt: ±15°
Electric Fowler Backrest 0-75°
Manual 4 Position Leg Rest 0-90°
Hand Control
Weight Capacity: 550 lb (250kg)
Padding: 3" (8cm) Comfort Foam™
4" (10cm) Locking Casters
Adjustable Access/Back Support - Right 0-85°
Paper Roll Holder
Stirrups
Warranty: 3 years parts, 2 years labor
FDA listed, cETLus listed, CB Certificate

OPTIONS must be ordered with table	#
Accessory Mounting Plate	62123
Adjustable Access/Back Support - Left 0-85°	73133
Central Base Locking System (can not be used with Patient Lift Compatible Base)	61777
Foot Control (Height, Tilt, Fowler)	61901
Foot Control (Height, Tilt, Fowler, Cardio Panel)	65679
Non-USA electric system (contact us for details)	73134
Patient Lift Compatible Base	65893
(can not be used with Central Base Locking System)	
Procedure Tray (30" W Only)	73127
Side Rails (set of 2)	61781
Sliding Cardio Panel - Electric (30" W, Left Side)	74080
Sliding Cardio Panel - Manual (30" W, Left Side)	73130



General Rectangular Top Table #68666-T* 27" W #61989-T* 30" W

FEATURES

Top: 27" (69cm) or 30" (76cm) wide x 72" (183cm) long
Electric Height Range: 22" - 38" (56-97cm)
Electric Trendelenburg/Reverse Tilt: ±15°
Hand Control

Weight Capacity: 550 lb (250kg)
Padding: 3" (8cm) Comfort Foam™
4" (10cm) Locking Casters
Paper Roll Holder

Warranty: 3 years parts, 2 years labor
FDA listed, cETLus listed, CB Certificate

OPTIONS must be ordered with table	#
Accessory Mounting Plate	62123
Adjustable Access/Back Support - Left 0-85°	73133
Adjustable Access/Back Support - Right 0-85°	73132
Central Base Locking System (can not be used with Patient Lift Compatible Base)	61777
Foot Control (Height, Tilt)	61901
Non-USA electric system (contact us for details)	73134
Patient Lift Compatible Base (can not be used with Central Base Locking System)	65893
Side Rails (set of 2)	61781
Sliding Cardio Panel - Manual (30" W, Left Side)	73130



General Table with Fowler

#69222-T* 27" W #61988

FEATURES
Top: 27" (69cm) or 30" (76cm) wide x 72" (183cm) long
Electric Height Range: 22" - 38" (56-97cm)
Electric Trendelenburg/Reverse Tilt: ±15°
Electric Fowler Backrest 0-75°
Hand Control
Weight Capacity: 550 lb (250kg)
Padding: 3" (8cm) Comfort Foam™
4" (10cm) Locking Casters
Paper Roll Holder
Warranty: 3 years parts, 2 years labor
FDA listed, cETLus listed, CB Certificate

	OPTIONS must be ordered with table	#
1	Accessory Mounting Plate	62123
I	Adjustable Access/Back Support - Left 0-85°	73133
I	Adjustable Access/Back Support - Right 0-85°	73132
	Central Base Locking System (can not be used with Patient Lift Compatible Base)	61777
I	Foot Control (Height, Tilt, Fowler)	61901
I	Foot Control (Height, Tilt, Fowler, Cardio Panel)	65679
I	Non-USA electric system (contact us for details)	73134
	Patient Lift Compatible Base (can not be used with Central Base Locking System)	65893
I	Side Rails (set of 2)	61781
l	Sliding Cardio Panel - Electric (30" W, Left Side)	74080
I	Sliding Cardio Panel - Manual (30" W, Left Side)	73130



General 3-Section Top Table #62963-T* 27" W #63028-T* 30" W

Top: 27" (69cm) or 30" (76cm) wide x 72" (183cm) lon	_
	8
Electric Height Range: 22" - 38" (56-97cm)	
Electric Trendelenburg/Reverse Tilt: ±15°	
Electric Fowler Backrest 0-75°	
Manual 4 Position Leg Rest 0-90°	
Hand Control	
Weight Capacity: 550 lb (250kg)	
Padding: 3" (8cm) Comfort Foam™	
4" (10cm) Locking Casters	
Paper Roll Holder	
Warranty: 3 years parts, 2 years labor	
FDA listed, cETLus listed, CB Certificate	

OPTIONS must be ordered with table	#
Accessory Mounting Plate	62123
Adjustable Access/Back Support - Left 0-85°	73133
Adjustable Access/Back Support - Right 0-85°	73132
Central Base Locking System (can not be used with Patient Lift Compatible Base)	61777
Foot Control (Height, Tilt, Fowler)	61901
Foot Control (Height, Tilt, Fowler, Cardio Panel)	65679
Non-USA electric system (contact us for details)	73134
Patient Lift Compatible Base	65893
(can not be used with Central Base Locking System)	
Procedure Tray (30" W Only)	73127
Side Rails (set of 2)	61781
Sliding Cardio Panel - Electric (30" W, Left Side)	74080
Sliding Cardio Panel - Manual (30" W, Left Side)	73130
Stirrups	71001



See options and accessories on page 14-15.

MULTI-SPECIALTY TABLE

• 550 lb (250kg) bariatric rated lift & load capacity

• Twin tower design for added strength & rigidity

• Dynamic 22" to 38" (56-97cm) adjustable height range for wheelchair transfer & ergonomic working heights



Easily converts to fully upright chair position in seconds!



4 Position Leg Section

MULTI-SPECIALTY TABLE

#67375-T* 27" W

Biopsies

#61803-T* 30" W

FEATURES	
3 Section Top	27"(69cm) or 30"(76cm) wide x 72"(183cm) long
Backrest	34" (86cm) long
Seat	24" (61 cm) long
Leg Rest	13" (33cm) long
Motion I	Electric Height Range 22"- 38" (56-97cm)
Motion 2	Electric Trendelenburg/Reverse Tilt ±15°
Motion 3	Electric Fowler Backrest 0-75°
Motion 4	Manual 4 position Leg Rest 0-90°
Controls	Multi-function hand & foot control
Weight Capacity	550 lb (250kg)
Product Weight	359 lb (163kg)
Padding	3" (8cm) Comfort Foam™
Included Features	4" (10cm) locking casters, Adjustable access back support (left & right) 0-85°, Central base locking system, Paper roll holder, Stirrups (Retractable foot rests)
Warranty	3 years parts, 2 years labor
Safety Listings	FDA listed, cETLus listed, CB Certificate

OPTIONS must be ordered	with table. See page 14-15 for details.	#
Accessory Mounting Plate	Fowler end	62123
Foot Control	Height, Tilt, Fowler, Cardio Panel	65679
Non-USA electric system	please contact us for order details	73134
Procedure Tray 30" (76 cm) Width Only	12.25" (6cm) x 10.25" (26cm) and holds 2 quarts (1.9 liters)	73127
Side Rails (set of 2)	23.5" (60cm) long x 6" (15cm) tall (from surface of table)	61781
Sliding Cardio Panel - Electric	30" (76cm) width table, left side	73131
Sliding Cardio Panel - Manual	30" (76cm) width table, left side	73130
ACCESSORIES order any t	ime. See accessories on page 15.	#
Detachable Arm Board	Use with T-rail adapter 5"(13cm) wide x 20.5" (52cm) long	62192
QuickLock™ Head Rest (black) & AeroCel Pad	Comfortable, adjustable prone or supine support (requires mounting plate)	PKG6914-T*
Table Extender	24" (61cm) wide x 12" (30cm) long (requires mounting plate)	63487
T-rail Adapter 8" (20cm) long	Attaches to the backrest for use with USA format T-rail attachable accessories.	61902

ECHOCARDIOGRAPHY TABLE

- Sliding cardio panel allows you to adjust the opening to the size you need
- Electric or manual sliding cardiac panel opens as wide as 15" (38cm). Great for left or right handed scanning
- 22" to 38" (56-97cm) height range supports ergonomic working heights for both echocardiograms & stress echo
- Designed specifically for vascular & cardiac exams
- Dual tower design for added strength & rigidity allowing a 550 lb (250kg) pound lift/load capacity





- All abdominal & superficial structures exams
- Musculoskeletal exams
- Biopsies



Adjustable Access/Back Support



Sliding Cardio Panel opens as wide as 15" (38cm)

ECHOCARDIOGRAPHY TABLE #65258-T*

FEATURES	
2 Section Top	30" (76cm) wide x 72" (183cm) long
Backrest	34" (86cm) long
Seat	38" (97cm) long
Motion I	Electric Height Range 22"- 38" (56-97cm)
Motion 2	Electric Trendelenburg/Reverse Tilt ±15°
Motion 3	Electric Fowler Backrest 0-75°
Motion 4	Manual Sliding Cardio Panel opens 15" (38cm)
Controls	Multi-function hand control
Weight Capacity	550 lb (250kg)
Product Weight	359 lb (163kg)
Padding	3" (8cm) Comfort Foam™
Included Features	4"(10cm) locking casters, Adjustable access back support (right) 0-85°, Manual sliding cardio panel (left) opens 15" (38cm), Paper roll holder
Warranty	3 years parts, 2 years labor
Safety Listings	FDA listed, cETLus listed, CB Certificate

OPTIONS must be ordered	with table. See page 14-15 for details.	#
Accessory Mounting Plate	Fowler end	62123
Central Base Locking System	Not available with Patient Lift Compatible Base	61777
Foot Control	Height,Trendelenburg, Backrest	61901
Foot Control	Height, Trendelenburg, Backrest, Cardio Panel	65679
Non-USA electric system	please contact us for order details	73134
Patient Lift Compatible Base	Not available with Central Base Locking System	65893
Side Rails (set of 2)	23.5" (60cm) long x 6" (15cm) tall (from surface of table)	61781
Sliding Cardio Panel - Electric	Upgrade your manual panel opens 15" (38cm)	73131
ACCESSORIES order any t	ime. See accessories on page 15.	#
Detachable Arm Board	Use with T-rail adapter 5"(13cm) wide x 20.5" (52cm) long	62192
T-rail Adapter 8" (20cm) long	Attaches to the backrest for use with USA format T-rail attachable accessories.	61902
Table Extender	24" (61cm) wide x 12" (30cm) long (requires mounting plate)	63487
QuickLock™ Head Rest (black) & AeroCel Pad	Comfortable, adjustable prone or supine support (requires mounting plate)	PKG6914-T*

VASCULAR TABLE WITH FOWLER

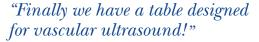
 Dual towers & electric fowler makes 70° reverse Trendelenburg a reality[†]

• Safely position clients for Venous Reflux studies.

 Split foot board design allows non-wieght bearing exams and fold down out of the way for carotid artery exams. (see page 9)



Easy Hand Control Adjustments Up To 70° Reverse Trendelenburg



Patricia A Poe, BA RVT FSVU

Director Noninvasive Vascular Laboratory Services,
UC Health



- Venous reflux studies
- All other vascular exams
- Abdominal & superficial structures exams
- Musculoskeletal exams
- Biopsies

VASCULAR TABLE WITH FOWLER #66783-T* 27" W #64219-T* 30" W

FEATURES	
2 Section Top	27"(69cm) or 30"(76cm) wide x 72"(183cm) long
Backrest	34" (86cm) long
Seat	38" (97cm) long
Motion I	Electric Height Range 23"- 40" (58-102cm)
Motion 2	Electric Trendelenburg/Reverse Tilt ± 15°
Motion 3	Electric Additional Reverse Trendelenburg 0-25° (40° total)
Motion 4 [†]	Electric 0-75° Backrest (at 40° max tilt, 70° functional)
Controls	Multi-function hand control
Weight Capacity	550 lb (250kg)
Product Weight	452 lb (205kg)
Padding	3"(8cm) Comfort Foam™
Included Features	4"(10cm) locking casters, Integrated foot board (split, drop away), Paper roll holder, Patient safety strap, Side rails (2) 23.5"(60cm) long x 6"(15cm) tall (from surface of table)
Warranty	3 years parts, 2 years labor
Safety Listings	FDA listed, cETLus listed, CB Certificate

OPTIONS must be ordered u	oith table. See page 14-15 for details.	#
Accessory Mounting Plate	Fowler end	62123
Adjustable Access/Back Support	Left side 0-85°	73133
Adjustable Access/Back Support	Right side 0-85°	73132
Central Base Locking System	Not available with Patient Lift Compatible Base	61777
Foot Control	Height, Trendelenburg, Backrest, Vascular	65679
Non-USA electric system	Please contact us for order details	73134
Patient Lift Compatible Base	Not available with Central Base Locking System	65893
Sliding Cardio Panel - Manual	30" (76cm) width table, left side opens 15" (38cm)	73130
ACCESSORIES order any tin	ne. See accessories on page 15.	#
Detachable Arm Board	Use with T-rail adapter 5"(13cm) wide x 20.5" (52cm) long	62192
QuickLock™ Head Rest (black) & AeroCel Pad	Comfortable, adjustable prone or supine support (requires mounting plate)	PKG6914-T*
Table Extender	24" (61cm) wide x 12" (30cm) long (requires mounting plate)	63487
T-rail Adapter 8" (20cm) long	Attaches to the backrest for use with USA format T-rail attachable accessories.	61902

VASCULAR TABLE WITHOUT FOWLER

- Dynamic 23" to 40" (58-102cm) adjustable height range for wheelchair transfer & ergonomic working heights
- Angles up to 40°
- Split foot board design allows non-weight bearing exams and fold down out of the way for carotid artery exams.
- Plenty of room for your legs or equipment under the table



Integrated Foot Boards Allow Staggered Positions, Drop Out Of The Way & Can Be Removed







Recommended for:

- All vascular except reflux studies
- Abdominal & superficial structures exams
- Musculoskeletal exams
- Biopsies

VASCULAR TABLE #70217-T* 27" W

FEATURES	
Rectangular Top	27" (69cm) or 30" (76cm) wide x 72" (183cm) long
Motion I	Electric Height Range 23"- 40" (58-102cm)
Motion 2	Electric Trendelenburg/Reverse Tilt ±15°
Motion 3	Electric Additional Reverse Trendelenburg 0-25° (40° total)
Controls	Multi-function hand control
Weight Capacity	550 lb (250kg)
Product Weight	452 lb (205kg)
Padding	3"(8cm) Comfort Foam™
Included Features	4"(10cm) locking casters, Integrated foot board (split, drop away), Paper roll holder, Patient safety strap, Side rails (2) 23.5"(60cm) long x 6"(15cm) tall (from surface of table)
Warranty	3 years parts, 2 years labor
Safety Listings	FDA listed, cETLus listed, CB Certificate

#64928-T* 30" W

OPTIONS must be ordered	with table. See page 14-15 for details.	#
Accessory Mounting Plate	Fowler end	62123
Adjustable Access/Back Support	Left side 0-85°	73133
Adjustable Access/Back Support	Right side 0-85°	73132
Central Base Locking System	Not available with Patient Lift Compatible Base	61777
Foot Control	Height, Trendelenburg, Vascular	61901
Non-USA electric system	Please contact us for order details	73134
Patient Lift Compatible Base	Not available with Central Base Locking System	65893
Sliding Cardio Panel - Manual	30" (76cm) width table, left side opens 15" (38cm)	73130
ACCESSORIES order any t	ime. See accessories on page 15.	#
Detachable Arm Board	Use with T-rail adapter 5"(13cm) wide x 20.5" (52cm) long	62192
QuickLock™ Head Rest (black) & AeroCel Pad	Comfortable, adjustable prone or supine support (requires mounting plate)	PKG6914-T*
Table Extender	24" (61cm) wide x 12" (30cm) long (requires mounting plate)	63487
T-rail Adapter 8" (20cm) long	Attaches to the backrest for use with USA format T-rail attachable accessories.	61902

VOMEN'S IMAGING TABLE

- Full featured 3 section table top design for all Women's Imaging ultrasound modalities
- 550 lb (250kg) bariatric rated lift & load capacity
- · Twin tower design for added strength and rigidity
- Sleek base design promotes unobstructed compatibility with ultrasound equipment ensuring better ergonomic conditions for the sonographer



- All abdominal & superficial
- Musculoskeletal exams
- Vascular exams
- Biopsies



Adjustable Access Back Support



Stirrups

WOMEN'S IMAGING TABLE

#66127-T* 27" W #61848-T* 30" W

FEATURES	
3 Section Top	27"(69cm) or 30"(76cm) wide x 72"(183cm) long
Backrest	34" (86cm) long
Seat	24" (61cm) long
Leg Rest	13" (33cm) long
Motion I	Electric Height Range 22"- 38" (56-97cm)
Motion 2	Electric Trendelenburg/Reverse Tilt ±15°
Motion 3	Electric Fowler Backrest 0-75°
Motion 4	Manual 4 position Leg Rest 0-90°
Controls	Multi-function hand control
Weight Capacity	550 lb (250kg)
Product Weight	359 lb (163kg)
Padding	3"(8cm) Comfort Foam™
Included Features	4" (10cm) locking casters, Adjustable access back support (right) 0-85°, Paper roll holder, Stirrups (Retractable foot rests)
Warranty	3 years parts, 2 years labor
Safety Listings	FDA listed, cETLus listed, CB Certificate

OPTIONS must be ordered	with table. See page 14-15 for details.	#
Accessory Mounting Plate	Fowler end	62123
Adjustable Access/Back Support	Left side 0-85°	73133
Foot Control	Height,Trendelenburg, Fowler	61901
Foot Control	Height,Trendelenburg, Fowler, Cardio Panel	65679
Central Base Locking System	Not available with Patient Lift Compatible Base	61777
Non-USA electric system	please contact us for order details	73134
Patient Lift Compatible Base	Not available with Central Base Locking System	65893
Procedure Tray 30" (76 cm) Width Only	12.25" (6cm) x 10.25" (26cm) and holds 2 quarts (1.9 liters)	73127
Side Rails (set of 2)	23.5" (60cm) long x 6" (15cm) tall (from surface of table)	61781
Sliding Cardio Panel - Electric	30" (76cm) width table, left side	74080
Sliding Cardio Panel - Manual	30" (76cm) width table, left side	73130
ACCESSORIES order any to	ime. See accessories on page 15.	#
Detachable Arm Board	Use with T-rail adapter 5"(13cm) wide x 20.5" (52cm) long	62192
QuickLock™ Head Rest (black) & AeroCel Pad	Comfortable, adjustable prone or supine support (requires mounting plate)	PKG6914-T*
Table Extender	24" (61cm) wide x 12" (30cm) long (requires mounting plate)	63487
T-rail Adapter 8" (20cm) long	Attaches to the backrest for use with USA format T-rail attachable accessories.	61902

*Fabric color code must be specified. Fabric options on back cover.

Page 10 call 717.235.6807 Ultrasound Tables

GENERAL RECTANGULAR TOP TABLE

- Flat top table with many optional features to customize your needs
- 550 lb (250kg) bariatric rated lift and load capacity





Trendelenburg/Reverse



22" - 38" Height Range

Recommended for:

- Abdominal & superficial structures exams
- Musculoskeletal exams
- Vascular exams
- Biopsies

GENERAL RECTANGULAR TOP

#68666-T* 27" W #61989-T* 30" W

FEATURES	
Rectangular Top	27"(69cm) or 30"(76cm) wide x 72"(183cm) long
Motion I	Electric Height Range 22" - 38" (56-97cm)
Motion 2	Electric Trendelenburg/Reverse Tilt ±15°
Controls	Multi-function hand control
Weight Capacity	550 lb (250kg)
Product Weight	359 lb (163kg)
Padding	3"(8cm) Comfort Foam™
Fabric	Premium, PVC free TerraTouch™
Included Features	4" (10cm) locking casters, Paper roll holder
Warranty	3 years parts, 2 years labor
Safety Listings	FDA listed, cETLus listed, CB Certificate

OPTIONS must be ordered	#	
Accessory Mounting Plate	Either end	62123
Adjustable Access Back Support	Left side 0-85°	73133
Adjustable Access Back Support	Right side 0-85°	73132
Central Base Locking System	Not available with Patient Lift Compatible Base	61777
Foot Control	Height,Trendelenburg	61901
Non-USA electric system	Please contact us for order details	73134
Patient Lift Compatible Base	Not available with Central Base Locking System	65893
Side Rails (set of 2)	23.5" (60cm) long x 6" (15cm) tall (from surface of table)	61781
Sliding Cardio Panel - Manual	30" (76cm) width table, left side opens 15" (38cm)	73130
ACCESSORIES order any t	#	
Detachable Arm Board	Use with T-rail adapter 5"(13cm) wide x 20.5"(52cm) long	62192
QuickLock™ Head Rest (black) & AeroCel Pad	Comfortable, adjustable prone or supine support (requires mounting plate)	PKG6914-T*
Table Extender	24" (61cm) wide x 12" (30cm) long (requires mounting plate)	63487
T-rail Adapter 8" (20cm) long	Attaches to the backrest for use with USA format T-rail attachable accessories.	61902

GENERAL TABLE WITH FOWLER

- 2 section top table with many optional features to customize your needs
- Dynamic 22" to 38" (56-97cm) adjustable height range for wheelchair transfer & ergonomic working heights
- 550 lb (250kg) bariatric rated lift & load capacity
- Twin tower design for added strength & rigidity







Paper Roll Holder folds out of the way

Hand Control

GENERAL TABLE WITH FOWLER

#69222-T* 27" W #61988-T* 30" W

FEATURES			
2 Section Top	27"(69cm) or 30"(76cm) wide x 72"(183cm) long		
Backrest	34" (86cm) long		
Seat	eat 38" (97cm) long		
Motion I	Electric Height Range 22"- 38" (56-97cm)		
Motion 2	Electric Trendelenburg/Reverse Tilt ±15°		
Motion 3	Electric Fowler Backrest 0-75°		
Controls	Multi-function hand control		
Weight Capacity	550 lb (250kg)		
Product Weight	359 lb (163kg)		
Padding	3"(8cm) Comfort Foam™		
Fabric	Premium, PVC free TerraTouch™		
Included Features	4" (10cm) locking casters, Paper roll holder		
Warranty	3 years parts, 2 years labor		
Safety Listings	FDA listed, cETLus listed, CB Certificate		

OPTIONS must be ordered u	#		
Accessory Mounting Plate	Fowler end	62123	
Adjustable Access Back Support	Left side 0-85°	73133	
Adjustable Access Back Support	Right side 0-85°	73132	
Central Base Locking System	Not available with Patient Lift Compatible Base	61777	
Foot Control	Height, Trendelenburg, Backrest	61901	
Foot Control	Height, Trendelenburg, Backrest, Cardio Panel	65679	
Non-USA electric system	please contact us for order details	73134	
Patient Lift Compatible Base	Not available with Central Base Locking System	65893	
Side Rails (set of 2)	23.5" (60cm) long x 6" (15cm) tall (from surface of table)	61781	
Sliding Cardio Panel - Electric	30" (76cm) width table, left side opens 15" (38cm)	73131	
Sliding Cardio Panel - Manual	30" (76cm) width table, left side opens 15" (38cm)	73130	
ACCESSORIES order any tin	#		
Detachable Arm Board	Use with T-rail adapter 5"(13cm) wide x 20.5"(52cm) long	62192	
QuickLock™ Head Rest (black) & AeroCel Pad	Comfortable, adjustable prone or supine support (requires mounting plate)	PKG6914-T*	
Table Extender	24" (61cm) wide x 12" (30cm) long (requires mounting plate)	63487	
T-rail Adapter 8" (20cm) long	Attaches to the backrest for use with USA format Trail attachable accessories.	61902	

*Fabric color code must be specified. Fabric options on back cover.

Page 12 call 717.235.6807 *Ultrasound Tables*

GENERAL 3 SECTION TOP TABLE

- Three section top table with 12 optional features to customize your table
- Sleek base design promotes unobstructed compatibility with ultrasound equipment ensuring better ergonomic conditions for the sonographer



Easily Converts To Fully Upright Chair Position In Seconds!



4 Position Leg Section

GENERAL 3 SECTION TOP TABLE

#62963-T* 27" W #63028-T* 30" W

FEATURES		
3 Section Top	27" (69cm) or 30" (76cm) wide x 72" (183cm) long	
Backrest	est 34" (86cm) long	
Seat	24" (61 cm) long	
Leg Rest	13" (33cm) long	
Motion I	Electric Height Range 22"- 38" (56-97cm)	
Motion 2	Electric Trendelenburg/Reverse Tilt ± 15°	
Motion 3	Electric Fowler Backrest 0-75°	
Motion 4	Manual 4 position Leg Rest 0-90°	
Controls	Multi-function hand control	
Weight Capacity	550 lb (250kg)	
Product Weight	359 lb (163kg)	
Padding	3" (8cm) Comfort Foam™	
Included Features	4"(10cm) locking casters, Paper roll holder	
Warranty	3 years parts, 2 years labor	
Safety Listings	FDA listed, cETLus listed, CB Certificate	

OPTIONS must be ordered	with table. See page 14-15 for details.	#
Accessory Mounting Plate	Fowler end	62123
Adjustable Access/Back Support	Left side 0-85°	73133
Adjustable Access/Back Support	Right side 0-85°	73132
Central Base Locking System	Not available with Patient Lift Compatible Base	61777
Foot Control	Height, Trendelenburg, Fowler	61901
Foot Control	Height, Trendelenburg, Fowler, Cardio Panel	65679
Non-USA electric system	please contact us for order details	73134
Patient Lift Compatible Base	Not available with Central Base Locking System	65893
Procedure Tray 30" (76 cm) Width Only	12.25" (6cm) x 10.25" (26cm) and holds 2 quarts (1.9 liters)	73127
Side Rails (set of 2)	23.5" (60cm) long x 6" (15cm) tall (from surface of table)	61781
Sliding Cardio Panel - Electric	30" (76cm) width table, left side	74080
Sliding Cardio Panel - Manual	30" (76cm) width table, left side	73130
Stirrups (Retractable Foot Rests)	Pull out from under table, fully adjustable	71001
ACCESSORIES order any ti	ime. See accessories on page 15.	#
Detachable Arm Board	Use with T-rail adapter 5"(13cm) wide x 20.5" (52cm) long	62192
QuickLock™ Head Rest (black) & AeroCel Pad	Comfortable, adjustable prone or supine support (requires mounting plate)	PKG6914-T*
Table Extender	24" (61cm) wide x 12" (30cm) long (requires mounting plate)	63487
T-rail Adapter 8" (20cm) long	Attaches to the backrest for use with USA format T-rail attachable accessories.	61902

Biopsies

ULTRASOUND FEATURES & OPTIONS

ADJUSTABLE ACCESS BACK SUPPORT

Left: #73133 Right: #73132

Adjustable with 5 positions 0-85°, allowing easy access for sonographer to the far side & back support for patients.

10"(25cm) wide x 15.5" (39cm) long

Standard Feature: Right Side - Multi-Specialty, Echocardiography, & Women's Imaging Left Side - Multi-Specialty

Option: Right Side · Vascular Table with Fowler, Vascular Table without Fowler, General 3-Section, General with Fowler, & General Rectangular Top

Left Side - Vascular Table with Fowler, Vascular Table without Fowler, Women's Imaging, General 3-Section, General with Fowler, & General Rectangular Top



SLIDING CARDIO PANEL patent pending

Electric: #73131 Manual: #73130

The sliding cardio panel allows you to adjust the opening to the size you need, up to 15" (38cm). 10" (25cm) wide x 28" (71cm) long. Great for left or right handed scanning. Can also be used as an armrest. Available in manual or electric adjustment options. Available on left side of 30" (76cm) width tables only.

Standard Feature: Manual - Echocardiography

Option: Manual - Multi-Specialty, Vascular Table with Fowler, Vascular Table without Fowler, Women's Imaging, General 3-Section, General with Fowler, & General Rectangular Top

Electric - Multi-Specialty, Echocardiography, Women's Imaging, General 3-Section, & General with Fowler



PATIENT LIFT COMPATIBLE BASE #65893

This option allows the use of patient lifts & easy wheel chair transfers to minimize or eliminate caregiver injuries associated with patient transfers. The high clearance base permits all patient lifts to slide easily under the center of the table for stable transfers while not increasing the low height range of the tables that enable easy wheel chair transfers. Must be ordered with table.

- Includes larger, 5" (13cm) diameter Heavy Duty locking casters
- Provides 6.5" (17cm) clearance for patient lift
- Central Base Locking System not available with this option

Option: Echocardiography, Vascular Table with Fowler, Vascular Table without Fowler, Women's Imaging, General 3-Section, General with Fowler, & General Rectangular Top



FULL FUNCTION CONTROLS #enquire for part number

You may choose to have two controls: two foot or one hand & one foot.

Option: All Exam Tables & Procedure Chairs



Multi-Function Foot Control



Multi-Function Hand Control

PROCEDURE TRAY #73127

Retractable, removable stainless steel. 12.25" (6cm) x 10.25" (26cm) & holds 2 quarts (1.9 liters). Available on 30" (76cm) wide tables only.

Option: Multi-Specialty, Women's Imaging, & General 3-Section



ACCESSORY MOUNTING PLATE

#62123

Add a face rest or table extender to your table.

Option: all Ultrasound tables.



*Fabric color code must be specified. Fabric options on back cover.

Page 14 call 717.235.6807 Ultrasound Tables

ULTRASOUND FEATURES & OPTIONS

STIRRUPS #71001

Adjust to a wide range of angles & lengths to accommodate any patient or procedure.

Standard Feature: Multi-Specialty & Women's Imaging

Option: General 3-Section



SIDE RAILS #61781

Increase stability & security for your patient. Fold down out of the way when not in use. 23.5" (60cm) long x 6" (15cm) tall (from surface of table)

Standard Feature: Vascular Tables

Option: Multi-Specialty, Echocardiography, Women's Imaging, General 3-Section, General with Fowler, General Rectangular Top



CENTRAL BASE LOCKING SYSTEM #61777

Easily lock your table into place with our unique system that allows locking from both sides of the table.

Standard Feature: Multi-Specialty

Option: All Ultrasound Tables (Can not be used with Patient Lift Compatible Base)



ULTRASOUND ACCESSORIES

PRONE PILLOW #66180-T01 For prone or supine positioning!

The removable pads and low profile design make this the most comfortable positioning solution for your patient. This product offers an added level of comfort for the patient during any ultrasound procedure. Use the pads individually or as part of the system.





Great for Vascular procedures!



T-RAIL ADAPTER #61902

Choose the best spot for this easily installed and removed accessory capable of handling up to 150 lb (68kg). Can be used with any American standard accessory. 8" (20cm) long

Available on all Ultrasound tables.




TABLE EXTENDER #63487-T*

Lengthens the table by 12" (31cm) to 84" (213cm) allowing for access to the patient's neck for carotid artery exams & thyroid exams. 24" (61cm) W x 12" (31cm) L

Available On All Ultrasound Tables Requires Accessory Mounting Plate



QUICKLOCK™ HEAD REST & AERO·CEL PAD #PKG6914:T*

The platform allows precise cervical flexion and height positioning over a wide range for both prone and supine treatments.

Available On All Ultrasound tables Requires Accessory Mounting Plate



DETACHABLE ARM BOARD #62192-T*

Includes clamp to attach Arm Board to the T-rail Adaptor & rotates over 140 degrees. 5"(13cm) wide x 20.5" (52cm) long

Available On All Ultrasound Tables Requires T-rail Adapter



TOP COLORS

TerraTouch Fabric meets the requirements of ISO 10993-1:2009 Biological Evaluation of Medical Tables & passes testing for Cytotoxicity, Skin Irritation & Sensitization as well as CA TB117 Fire Retardance testing. Please refer to the product cleaning instructions for a list of approved cleaners and disinfectants.

T26	T09	T21	TI2	T18	T28	T07
White	Butter	Saffron	Opal	Clay	Taupe	Earth
T27	T08	T19	T05	T20	T17	T04
Espresso	Ruby	Orchid	Heron	Ocean	Sapphire	Sky Blue
T30	T22	T24	T14	T13	T29	T01
Seafoam	Sage	Blue Grass	Forest	Stone	Pewter	Coal

We strive to ensure that the colors displayed on our product imagery (online and in print) are as accurate as possible. However, due to the limitations of printers, scanners, computer monitors, and other equipment, the colors may not be accurate.



Oakwork's is independently certificated to ISO 13485 Quality management system and regulatory requirement for medical devices. This registration certifies that Oakworks, Inc.'s quality system conforms to these requirements in our state-of-the-art 90,000 square foot factory in New Freedom, Pennsylvania.



All of our tables and procedure chairs are FDA Listed.

Please visit our website, www.oakworksmed.com, to view our complete line of tables and accessories for C-arm Imaging, Pain Management, Ultrasound, Urology, Lithotripsy, Exam & Treatment.









Call For More Information

Oakworks Medical 717.235.6807 www.oakworksmed.com